ZARPO YACHTING REFINED





FJORD



BE UNIQUE

With the new Fjord 41XL, powerboat brand Fjord presents a yacht of superlatives and a completely new layout concept. The customer becomes the chief designer of their own yacht, thanks to a unique modular configuration on deck and a variable interior design. A new hull was developed to implement this ground-breaking concept, featuring the world's largest t-top. In addition to outstanding sun protection, this creates the space for a top-class interior and deck design.



HIGHLIGHTS

- THE WORLD'S LARGEST T-TOP
- LARGEST HULL WINDOWS IN ITS CLASS
- LARGEST SINGLE-PIECE WINDSCREEN IN ITS CLASS
- STANDING HEADROOM FROM THE COMPANIONWAY THROUGHOUT THE LIVING AREA
- SOUNDPROOF SLIDING DOOR TO THE MASTER CABIN, WHICH CAN BE COMPLETELY DARKENED
- NEWLY DEVELOPED MODULAR DECK CONFIGURATION
- NUMEROUS LAYOUT OPTIONS BELOW DECK FOR ENDLESS
 POSSIBILITIES
- SEVERAL INTERIOR DESIGN STYLES, EACH WITH COORDINATED COLOUR AND MATERIAL



INFINITE HORIZON

Largest single piece windscreen & ergonomic glass-bridge helm station — state of the art technology for a sharp look and maximum usability.





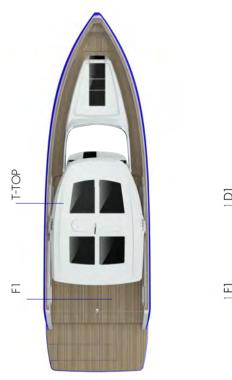




DESIGN THE DECK OF YOUR DREAMS

The Fjord 41XL can be adapted to the customer's individual wishes. Whether a minimalist, tidy deck, a lounging area with designer furniture, a huge sunbathing space or a fully equipped galley – everything is possible and can be freely combined. Up to four driving seats, freestanding armchairs and chaise longues, plus a large sunbathing area on the foredeck round off this made-to-measure lifestyle on the water.

MAIN DECK MODULE CONCEPT



STANDARD T-TOP



STANDARD



OPTION 1

F2

Sunbed 2138 mm with storage, 2 drawer fridges, 2 benches with backrest, 2 benches x 1040 mm incl. cover, 2 foldable tables with fixed leg incl.

ZARPO PACK



OPTION 2

F3

Sunbed 2138 mm with storage, 2 drawer fridges 2 benches with backrest, benches 1 x 1040 mm, 1 x 592 mm incl. cover, 1 foldable table with fixed leg on sb side incl. cover

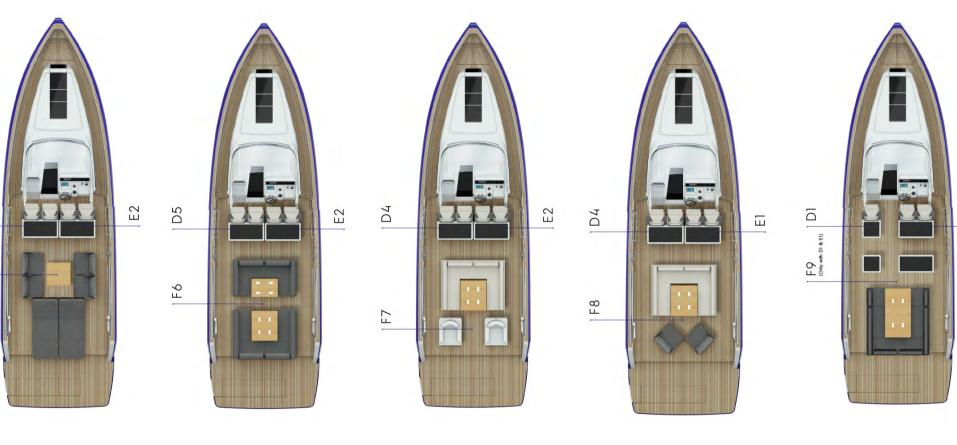


OPTION 3

F4

Sunbed 2138 mm with storage, 2 drawer fridges, 2 benches with backrest, 2 Paola Lenti armchairs 850 x 750 mm, 1 coffee table with fixed leg 660 x 660 mm, cover for everything

MAIN DECK MODULE CONCEPT



OPTION 4

D5

F5

F5

Freestanding furniture with 2 Paola Lenti sunbeds 2100 x 900 mm, 4 Paola Lenti armchairs 850 x 750 mm, 1 coffee table 660 x 660 mm, 1 cover for everything and big electric engine hatch

OPTION 5

F6

6 benches x 1040 mm, 2 benches x 592 mm, 2 drawer fridges, 2 foldable tables with high low leg, cover for everything and big electric engine hatch

OPTION 6

F7

Benches 4 x 1040 mm, 2 drawer fridges, 1 table foldable with high low leg, 2 floating chairs white, 800 x 950 mm, cover for everything, big electric engine hatch

OPTION 7

F8

4 benches 1040 mm, 2 drawer fridges, 1 table foldable with high low leg, 2 Paola Lenti armchairs 850 x 750 mm, cover for everything, big electric engine hatch

OPTION 8


Ξ

F9

1 add. galley block 1240 mm, 1 add. galley block 660 mm, 2 fridges (65 l each) and storage, 1 table foldable with high low leg, benches 4 x 1040 mm, 2 x 592 mm, cover for everything, engine hatch (only with D1 or D2)

CREATE YOUR OWN HOME

Various layout options below deck.





SET UP YOUR CABIN

Choose from among various layout options below deck

B1

Lobby with small sofa and drawer fridge (35 l) underneath

A1

Master Cabin with double berth, 2 wardrobes and head with separate shower

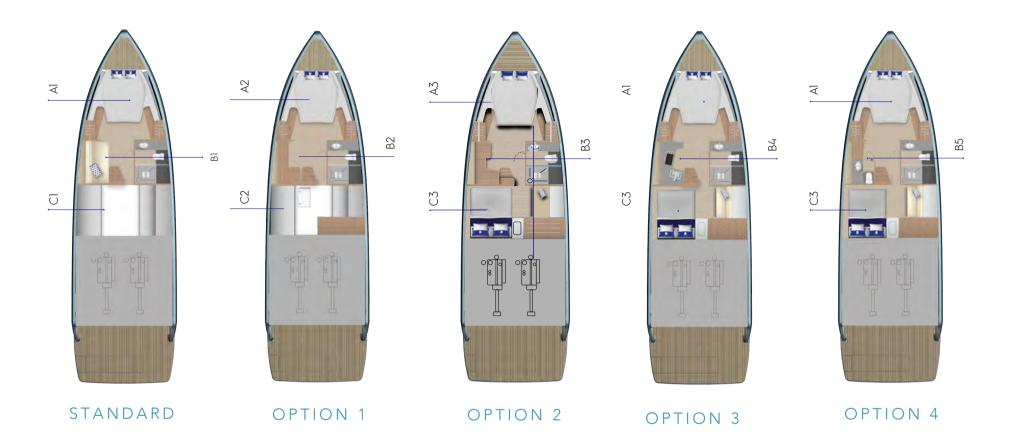
C3

Guest Cabin with double berth, sofa & wardrobe, 3 opening portholes in deck





INTERIOR LAYOUTS



MASTER CABIN

with double berth standard

A1 2 wardrobes and head with separate shower

A2 with TV and antenna, 1 wardrobe on port side, 1 small wardrobe

on starboard side, head with separate shower

A3with TV and SAT antenna 1 wardrobe on port side and

1 small wardrobe on starboard side and head with separate shower

MIDSHIP SECTION

- B1 lobby with small sofa and drawer fridge (35 l) underneath standard
- B2 storage furniture with drawer fridge (90 l) and drawer freezer (90 l)
- B3 vanity area with seat, storage furniture and fridge (65 l)

B4 galley with two-ring electric cooktop and increased 30 A shore power connection, fridge (65 l), sink with draining basin, sliding door to master cabin in main bulkhead and larger wardrobe on port side in master cabin

B5 day head on port side, fridge (65 l) sliding door to master cabin in main bulkhead and larger wardrobe on port side in master cabin

GUEST & STORAGE CABIN

C1 storage room with light

C2 storage room with storage furniture and

openable hatch to deck (only with D1 or D2)

C3 guest cabin with double berth, sofa, wardrobe and 3 opening portholes in deck

INTERIOR LAYOUTS/DECOR OPTIONS



POLAR MODE



SPORT- CHIC MODE



ELEGANCE MODE



CLASSIC MODE

TECHNICAL DETAILS

LOA	12.81 m	42' 0"
LOA EXTENDED	13.51 m	44' 4"
HULL LENGTH	12.15 m	39' 10"
BEAM	3.99 m	13' 1"
DRAFT MAX	1.17 m	3' 10''
DISPLACEMENT	11.56 t	
ENGINE	2X VOLVO PENTA D6-340	
	Approx. 30* kn	
ENGINE OPTIONS	2X VOLVO PENTA D6-380	
	Approx. 33* kn	
	2X VOLVO PENTA D6-440	
	Approx. 38* kn	
WATER TANK	335	
FUEL TANK	900	
MAX.PERSONS	12	
SLEEPS	Up to 4 people- 2 cabins	
FUN FACTOR	100%	







Modifications and errors reserved.



Polanco, Mexico DF, 11560 Tel. + 52 (55) 2270 6061 javier@zarpoyachts.com www.zarpoyachts.com